Health and Safety Compliance Report – Part 1 Regulatory Compliance & Reportable Best Practice

Month/Year – For Data November 2024

E××

Executive Summary – Performance across all areas has either improved or remained static or remained static.

It should be noted that all of the actions from our Fire Risk Assessments are now complete, with the exception of the paperwork for two actions. Once paperwork is received this will move to 100% complaint.

•	 Gas heating Gas Safety (Installation and Use) Regulations 1998 TSM-BS01: Gas safety checks - Proportion of homes for which all required gas safety checks have been carried out. 	×	 Fire safety The Regulatory Reform (Fire Safety) Order 2005 Fire Safety (England) Regulations 2022 BS02: Fire safety checks - Proportion of homes for which all required fire risk assessments have been carried out.
RAG Status	100% - 1399 out of 1399	RAG Status	100% Risk Assessments 18 out of 18 Completed 97.95% - 145 out of 147 Completed
Performance Trend	Static	Performance Trend	Improved
Comments & Actions		Comments & Actions	Two remaining actions are completed but awaiting paperwork before being confirmed.
	 Passenger lifts Lifting Operations and Lifting 		 Asbestos CAR 2012, Regulation 4 – Duty to manage non domestic dwellings.
	 Equipment Regulations 1998 (LOLER) BS05: Lift safety checks - Proportion of homes for which all required communal passenger lift safety checks have been carried out. 		 BS03: Asbestos safety checks - Proportion of homes for which all required asbestos management surveys or re-inspections have been carried out.
RAG Status	 (LOLER) BS05: Lift safety checks - Proportion of homes for which all required communal passenger lift safety checks 	RAG Status	 BS03: Asbestos safety checks - Proportion of homes for which all required asbestos management surveys
RAG Status Performance Trend	 (LOLER) BS05: Lift safety checks - Proportion of homes for which all required communal passenger lift safety checks have been carried out. 	RAG Status Performance Trend	 BS03: Asbestos safety checks - Proportion of homes for which all required asbestos management surveys or re-inspections have been carried out. 100% all communal areas have a



Ť ,	 Water Hygiene BS04: Water safety checks - Proportion of homes for which all required legionella risk assessments have been carried out. Target 100% 		Detection Target of confirmed detection in all of our properties
RAG Status	100% Completed for Legionella Water RA	RAG Status	 100% Properties have evidence that we have made suitable attempts to check the detection. 99.04% Smoke Detectors – 1770 out of 1787 Completed 99.04% CO Detectors – 1457 out of 1469 Completed
Performance Trend	Static	Performance Trend	Improved
Comments & Actions	All completed.	Comments & Actions	The Council is in a compliant position according to legalisation but is tracking progress. Work is continuing to gain access to ensure detection in place in every property as required.
	Damp & Mould Decent Home Standard Awaabs Law 		

RAG Status

Performance

Comments & Actions

Trend

36 Cases Reported in November

Lower than last month

Health and Safety Compliance Report – Part 2 Best Practice & MBC Aspirational Targets

食	 Electrical safety Target of 100% five yearly safety check carried out 		 Oil heating Target of 100% annual inspections completed
RAG Status	99.27% - 1775 out of 1787	RAG Status	100% - 37 out of 37
Performance Trend	Static	Performanc Trend	e Improved
Comments & Actions	Only outstanding properties are currently void, or access has not been possible. Compliance officer working with tenancy services team.		&
-			
د ې	 Fire safety Target of 100% compartmentation surveys Target of 100% completed compartmentation actions 		Specialist Equipment (Stairlifts and Through Floor Lifts) Target of 100% annual service
RAG Status	100% - 18 out of 18 completed 90.63% - 1123 out of 1239 completed	RAG Status	5 100% - 28 out of 28
Performance Trend	Improved	Performand Trend	Static
Comments & Actions	This is fire stopping work that will lead to the removal of fire alarms.	Comments Actions	& All Compliant

	 Solid Fuel Target of 100% annual service of appliance
RAG Status	86.79% - 46 out of 53
Performance Trend	Improved
Comments & Actions	One has been confirmed as blocked up changing the total from 54 to 53.

	Asbestos surveys 100% Management Surveys
RAG Status	91.82% of properties with a representative survey (by property type).73.59% of properties with an individual survey.
Performance Trend	Static

	Radon
RAG Status	100%
Performance Trend	Static
Comments & Actions	Test were collected, and mitigation work was completed. Services due in winter to all systems.

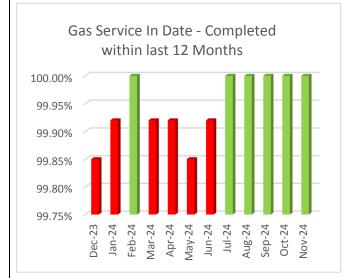


a III

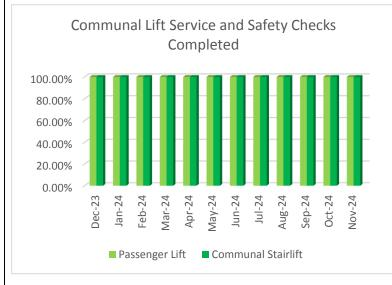


Comments & Actions	This is the figure for a representative survey and a target for each property to have an individual asbestos management survey that has been completed within the last 5 years. Contract and budget in place, some challenges with access to properties. Close working between compliance officer and tenancy services team. Additionally: safe methods of working in place for all works undertaken. / R&D surveys for
	between compliance officer and tenancy services team. Additionally: safe methods of working in place for all works

Health and Safety Compliance Report – Part 3 12 Month Overview of Part 1



Ēž



100.00% 99.00% 98.00% 97.00% 96.00% 95.00% 94.00% 93.00% 92.00% 91.00% Dec-23 Jan-24 Feb-24 Apr-24 Jun-24 Jul-24 Aug-24 Sep-24 Nov-24

May-24

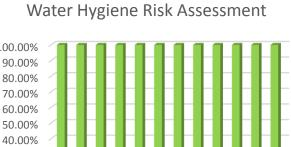
Smoke CO

Mar-24

Properties with Compliant Detection

FRA and Actions Completed 100.00% 80.00% 60.00% 40.00% 20.00% 0.00% May-24 Jun-24 Jul-24 Aug-24 Sep-24 Dec-23 Jan-24 Feb-24 Mar-24 Apr-24 Oct-24 Nov-24 Actions FRA

Properties & Communals with **Compliant Management Survey** 100% 80% 60% 40% 20% 0% Feb-24 Jan-24 Apr-24 May-24 Jun-24 Jul-24 Aug-24 Dec-23 Mar-24 Oct-24 Sep-24 Vov-24



Apr-24 May-24 Jun-24 Jul-24 Aug-24 Sep-24

Vov-24 Oct-24

Mar-24





Jan-24 Feb-24

Dec-23

30.00%

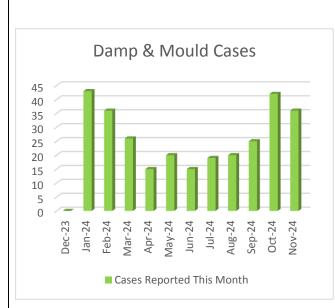
20.00%

10.00% 0.00%

Oct-24

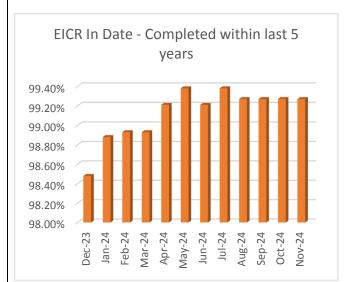


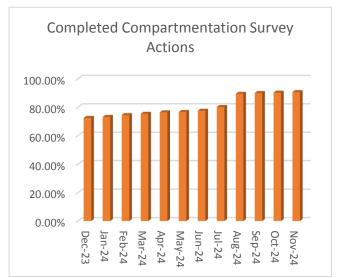
×××د

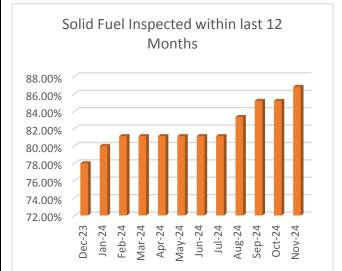


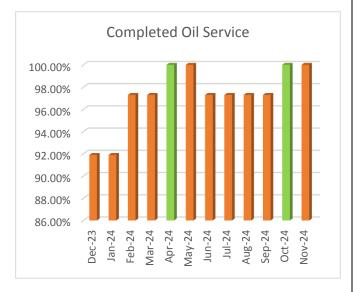
Ēž

Health and Safety Compliance Report – Part 3 12 Month Overview of Part 2

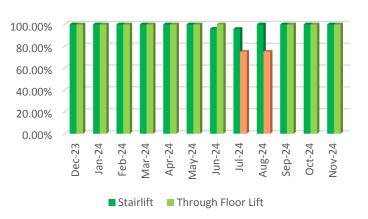












Properties Requiring a Radon Test 100.00% 80.00% 60.00% 40.00% 20.00% 0.00% Jan-24 Feb-24 Mar-24 Apr-24 Jun-24 Jul-24 Aug-24 Sep-24 Vov-24 Dec-23 May-24 Oct-24

Ē

